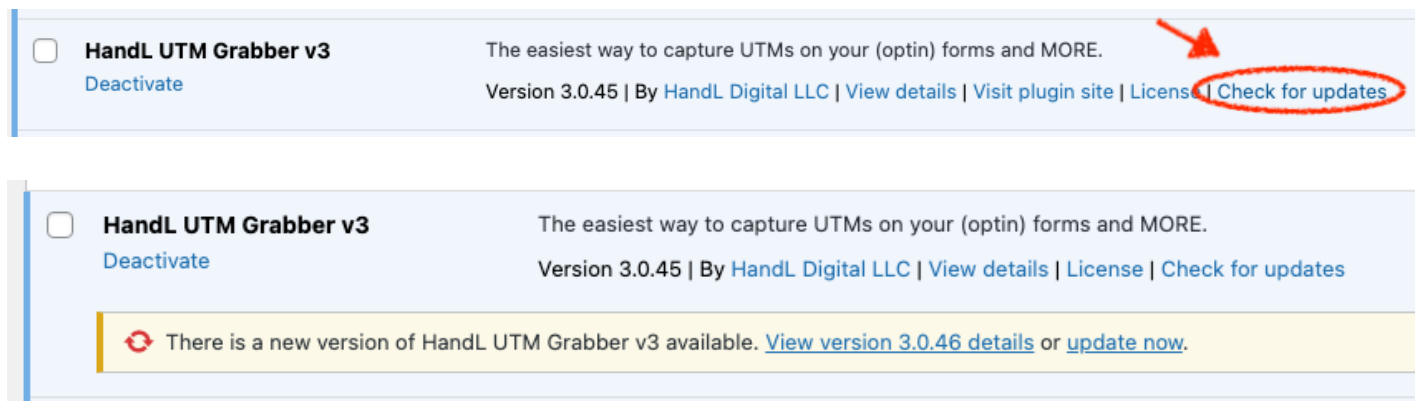


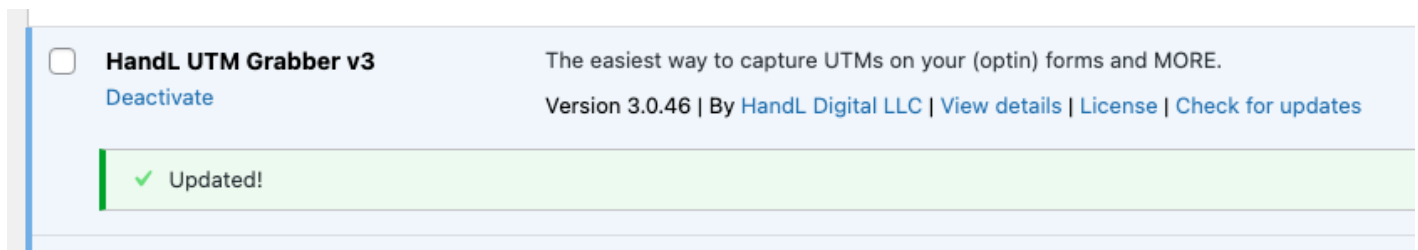
How to update HandL UTM Grabber v3 plugin?

Method 1 (Easiest): From your WordPress plugin

Find "HandL UTM Grabber v3" in the menu and click "Check for Updates"



It will ask you to confirm, confirm the new changes and updates will be applied automatically.






Method 2: From My Account Menu at utmgrabber.com

Login to your account at utmgrabber.com

Click your name at the top right of your screen and click "My Downloads"

And click download button, it will download the latest version of zip file for the plugin. You can upload the zip file to your WP via Plugin upload in WP

Plan	Terms	Status	Start	End	License	#	Download	Receipt	Upgrade	Cancel
Single Site	\$149 / year	Active	10/1/2021	10/1/2022		6/7			Select Plan ▾	Cancel

Click  above to retrieve your license key

Revision #3

Created Wed, Feb 16, 2022 9:12 PM by [Leman](#)

Updated Wed, Feb 23, 2022 10:05 PM by [Leman](#)