




# Collect UTMs in Registration Form


This requires literally no setup!


Once you activate the V3 of HandL UTM Grabber, all the UTM fields will be automatically populated and recorded in WordPress user edit page in admin as shown in the screenshot below.


 Dashboard


 Posts


 Media

 Pages

 Comments

 Appearance


 Plugins


 Users


All Users


Add New


Profile


 Tools

 Settings

 WP Mail SMTP

 UTM

 Affiliates

 Collapse menu

AffiliateWP

Affiliate Registration Status

Active

Affiliate Actions

Reports

Edit

HandL UTM Grabber Fields

utm_source	source
utm_medium	medium
utm_term	term
utm_content	content
utm_campaign	campaign
handl_original_ref	https://handl-sandbox/affiliate-area/
handl_landing_page	https://handl-sandbox/affiliate-area/
handl_ip	127.0.0.1
handl_url	https://handl-sandbox/affiliate-area/
organic_source	https://handl-sandbox/affiliate-area/
organic_source_str	Internal
handl_original_ref	https://handl-sandbox/affiliate-area/
handl_landing_page	https://handl-sandbox/affiliate-area/

Update User

Revision #1

Created Thu, Dec 10, 2020 2:36 AM by [Leman](#)

Updated Thu, Dec 10, 2020 2:38 AM by [Leman](#)