

CookiePro by OneTrust Integration

HandL UTM Grabber /WordPress UTM Tracker How to collect and track UTM variables viaCookiePro
by OneTrust Integration step by step

- [Ensure UTM Grabber Waits for User Consent](#)

Ensure UTM Grabber Waits for User Consent


Our plugin functions by default. This implies that it essentially ignores the settings in CookiePro and collects data, regardless of the consent status.

If you wish to collect data irrespective of consent, then there's no need to adjust any settings.

Only proceed if you want UTM Grabber to get consent before gathering data. Please be aware that enabling this feature could result in missing data for those who did not provide consent.

However, if you wish to alter this behavior, it can be done through settings. You simply need to navigate to UTM > GDPR and click on the CookiePro checkbox. Once you've completed these steps, our plugin will monitor the consent and only collect data IF consent is given.

Please note that we utilize Cookiebot's event listener on the client side. This means that as soon as the user provides consent, the data collection will automatically initiate without the need for a page reload.


 Dashboard


 Posts

 Media

 Forms


 Pages

 Comments

 Ninja Forms

 WooCommerce

 Products

 Analytics

 Marketing

 Appearance

 Plugins

 Users

 Tools

 Settings

 UTM

UTM

Analytics

Apps

HandL UTM Grabber

HandL Options

Custom Fields

GDPR

Gravity Forms

Predefined Variables

WooCommerce Postback

Facebook CAPI

What is this?

If you are using any GDPR plugin, you will be able to allow/disallow such plugins to intercept HandL UTM Grabber

CookiePro



Check the box if you want HandL UTM Grabber to wait for user consent.

Save Changes